

IT ASSESSMENTS MADE FAST, EASY AND AUTOMATED

IT Assessments can be a time-consuming, laborious and manual process. Network Detective Pro not only streamlines the process through automation, but it also gives IT professionals the enhanced network visibility they need to discover, resolve and report on every issue and risk in their organization's IT environment.



Get greater control over your IT environment

With Network Detective Pro, you gain 360-degree visibility into your organization's network through automated data collection for on-premises, cloud and remote users and devices.



Troubleshoot issues faster

Network Detective Pro ensures all network, asset and end-user data is up to date, saving valuable time when resolving problems or identifying opportunities in an ever-changing environment.



Stay focused on the most important risks and issues

Prioritize your work based on Network Detective Pro's dynamically generated IT management plans. Every issue and risk is scored by severity and includes recommendations on how to address them.



Automatically generate any report you need

Unlike other reporting tools, Network Detective Pro gives you the power to decide which reports you want the tool to automatically generate and distribute. No need for hours of manual work or complicated Excel formulas to create a comprehensive overview.



Show corporate leadership your value

Demonstrate value to your organization's leadership, identify areas of improvement or new opportunities within the company and justify increased resource needs with the help of executive infographic summary reports. Deliver professional-looking reports with your organization's branding.

Network Detective Pro **FEATURES**

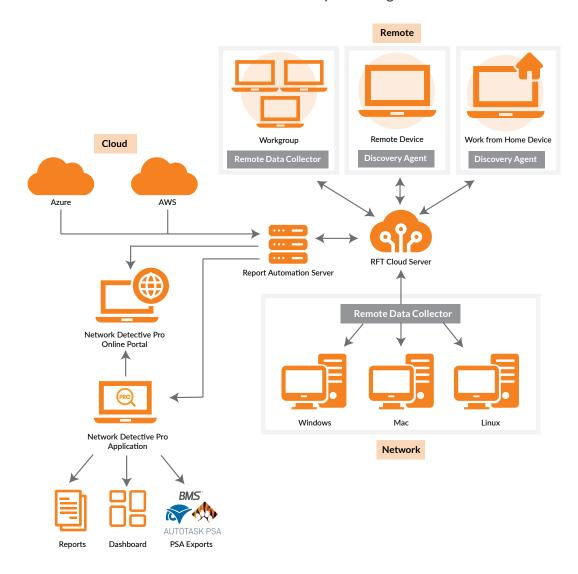
Data Collectors	Automatically collect data ad hoc, or scheduled, from the systems on a network
Automated/Scheduled Scans and Reporting	Scans can be scheduled on a recurring basis so that up-to-date data is available as you need it. Reports can also be automatically generated on a recurring schedule and emailed or saved to a folder.
Proprietary Data Analyzer	Detection of the most important IT issues based on industry best practices.
Configurable Risk Scoring	Ability to customize which IT issues are reported and how important they are presented in an assessment
Brandable Reports	Brand reports with your company info, logos, colors and images, ensuring they are brand-consistent and ready to present.
Customizable Technical Reports	Reports are output in editable file formats, enabling you to easily customize them and/ or combine them with your other report materials.
Internal Sales Reports	Simple, executive-level reports that are easy to understand quickly for management. Show value and sell your budget increases
High-Level Executive Reports	High Level reports describing executive-level IT issues
Network, Security, Exchange, SQL Server Assessments	A top-to-bottom look at a company's IT infrastructure by deploying a data collector
Azure AD and Infrastructure Assessments	A top-to-bottom look at a company's Microsoft IT infrastructure
Automated Management Plans	Prioritized plan of action that includes the risk along with details on the items (e.g. – users, computers) that have the issue.
Full Network Documentation	Understand every network-connected asset in a business' environment
Deep Dive Layer 2/3 Discovery	List all major network devices and understand how they are connected on a network
Workflow Integrations with PSA software	Automatically create support tickets from scan data for your helpdesk team to resolve
Online Data Explorer	Web-based access to network data via dynamic drill-down interface
Automated Deployment with VSA	Automate the deployment of network and local data collectors as part of your RMM deployment strategy
Exportable reports and documentation to IT Glue	Automate the creation and maintenance of on-premises and cloud data documentation
Discovery Agents	Lightweight, streamlined data collection agent that can be configured to scan sites individually or on a bulk basis.
Interactive Data Sets and Reports	Live data sets that can be manipulated and updated in real-time as the data changes
Integrations with ITGlue, PSAs, VulScan	Utilize vital functionality from integrated Kaseya applications
AWS Infrastructure and Services Inventory	Provides a detailed view of Amazon Web Services (AWS) infrastructure
Microsoft 365 Assessment (SharePoint, Teams, One-Drive and Outlook).	Provides a detailed view of Microsoft 365 infrastructure and services

How it WORKS

It's a snap to set up Network Detective Pro to schedule recurring scans, automate report generation and more.

- Install the Report Automation Server software at your data center. This is the central hub you will use to schedule and control Network Detective Pro.
- Install the remote data collector(s) on any convenient device attached to the network. If you have multiple networks, you can install a data collector in each one.
- Install Discovery Agents on any Windows, Mac or Linux device not connected to the network.
- Configure and save your AWS or Microsoft Cloud connection credentials.
- Create a schedule for the scans and select the report(s) you want to produce.

Network Detective Pro combines the feeds from the data collectors, agents and cloud scanners to produce a complete set of network documentation at the interval you set and automatically creates and saves your reports and can share them via email. You can also view and interact with the collected data at any time using the Network Detective Pro Portal.



The **NETWORK DETECTIVE PRO** Portal

Solve IT problems faster by interacting with your assessment data, anywhere at any time, using the Network Detective Pro Online Portal.

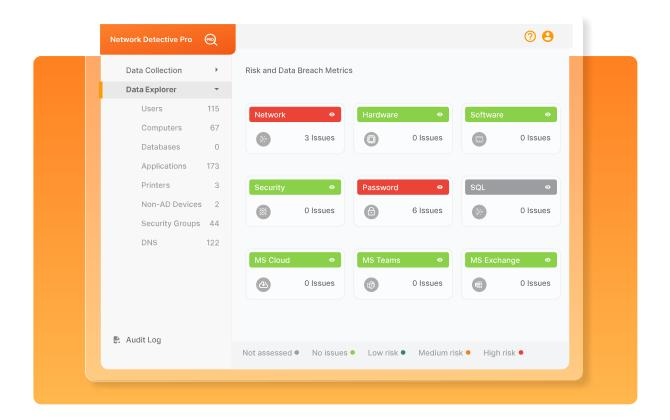
Troubleshoot issues quickly and efficiently

As an IT professional, you are continually tasked with managing and maintaining a variety of systems and network environments. When something goes wrong, you need to be able to troubleshoot the issue quickly and efficiently. Now you can avoid spending hours combing through endless administrative menus, or hundreds of pages of reports and logs, to find the information you need.

Get the data you need when you need it

With the Network Detective Pro Portal, you can now access an online dashboard with preconfigured reports and interactive raw data sets automatically collected and organized by Network Detective Pro. The dashboard is updated with every new scan, giving you an overview of your network's security posture. You can also view on-demand reports using pre-set filters for specific information and even export assessment data into other applications.

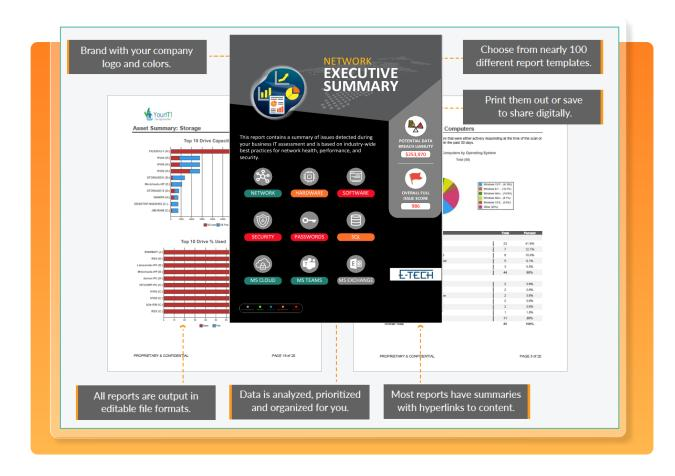
With access to network assessment information online and on demand, you can get the specific data you need to complete projects more efficiently and keep your networks running smoothly.



Use our printed reports to keep

NETWORK ISSUES AT BAY

One Platform. One Hundred Reports. Unlike other reporting tools, Network Detective Pro turns data into presentable information. It presents the analysis, organizes the data, highlights the issues, includes recommendations and gives you control of the output to share with others. You decide which reports you want to run. You brand them with your organization's logo, colors and choice of image and layout. You can even edit and customize them to your heart's content. Set up email distribution lists to have Network Detective distribute reports internally to relevant stakeholders.



Here's a small sample of available reports:

- Consolidated Risk Report
- Baseline Network Management Plan
- BDR Needs Analysis
- Consolidated Management Plan
- Full Detail Change Report
- Layer 2-3 Detail Report
- Layer 2-3 Diagram

- Mobile Asset Detail Report
- Quarterly Business Review
- Security Policy Assessment
- SQL Server Detail Report
- Azure AD Assessment
- Configuration Change Report

The No. 1 automated **IT ASSESSMENT SOLUTION** for IT Professionals



Complete

- Collects detailed information on every asset, including those not physically connected to the network
- Identifies all risks from misconfigurations, network vulnerabilities and user threats
- Supports all environments, from on-premises to remote, to cloud



Automated

- Schedule the time and frequency of the data collection, along with the reports you want to generate automatically.
- Automated updates of online portal and reports
- Automated generation and distribution of printed report



Priced right

- An affordable subscription that is sufficient to cover multiple office locations
- Increase efficiency with less time spent on gathering data and analysis
- No extra cost for either accessing all the upcoming IT assessment scanners and reports or adding internal users

Request a demo and sample a test of your own network

Are the networks you manage secure? Do you have the tools to keep them risk-free? Contact us today for a demo of Network Detective Pro and get a spot-check cyberattack risk assessment of your own network at the same time.

Get a demo

of Network Detective Pro today.